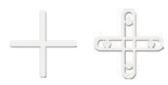




Horseshoe Shim

- lacktriangle High impact reusable plastic shim
- For both horizontal and vertical tile installation
- Easy to install & Easy to remove
- ▲ For aligning marble, granite, porcelain and large format tile

| Art.No | Si | ze | Qty |
|--------|-------|-------|--------|
| HSB400 | 1.5mm | 1/16" | 400pcs |
| HSP350 | 2mm | 5/64" | 350pcs |
| HSR300 | 3mm | 1/8" | 300pcs |
| HSY220 | 5mm | 3/16" | 220pcs |
| HSB150 | 6mm | 1/4" | 150pcs |



Tile Spacers

- ▲ 250 pieces per reseal bag
- Ideal for wall and floor tiles

| Art.No | Si | ze | Qty |
|---------|-------|-------|--------|
| TSC1250 | 1mm | 1/32" | 250pcs |
| TS15250 | 1.5mm | 1/16" | 250pcs |
| TSC2250 | 2mm | 5/64" | 250pcs |
| TSC3250 | 3mm | 1/8" | 250pcs |
| TSC5250 | 5mm | 3/16" | 250pcs |



Tile Spacers

- ▲ 250 pieces per reseal bag
- Ideal for wall and floor tiles

| Art.No | Si | ze | Qty |
|---------|-----|-------|--------|
| TST2250 | 2mm | 5/64" | 250pcs |
| TST3250 | 3mm | 1/8" | 250pcs |
| TST4250 | 4mm | 5/32" | 250pcs |
| TST5250 | 5mm | 3/16" | 250pcs |



Multi Size Spacer

- 50pcs per reseal bag
- ▲ Reusable
- Ideal for wall and floor tiles

| Art.No | Size | Qty |
|--------|--------|-------|
| TSM50 | 4 in 1 | 50pcs |



Rotate Wedge

- ▲ 50pcs per reseal bag
- ▲ Reusable
- Ideal for wall and floor tiles

| Art.No | Size | Qty |
|--------|--------------------------|-------|
| TSR50 | 1-13mm (1/32")-(1/2") | 50pcs |

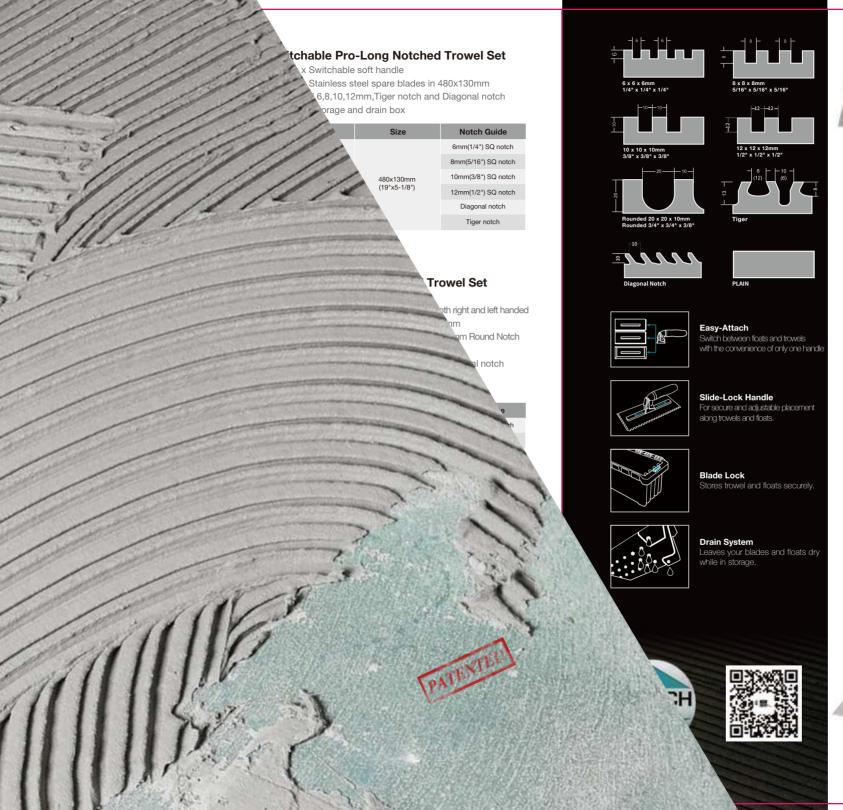


Tile Wedge

- ▲ 250pcs per reseal bag
- Ideal for wall and floor tiles

| Art.No | Size | Qty |
|--------|----------------------------|--------|
| TSW250 | 0.5-5mm (1/64")-(3/16") | 250pcs |







Switchable Notched Trowel Set

- Stainless Steel Blades 280x115mm
- Switchable blade 6pcs in different notches
- Switchable TPR handle
- Durable storage and drain box

| Art.No | Size | Notch Guide |
|---------|--------------|-----------------------------------|
| | | 6mm(1/4") SQ notch |
| | 280x115mm | 8mm(5/16") SQ notch |
| PTS.IG8 | | 10mm(3/8") SQ notch |
| P15JG6 | (11"x4-1/2") | 12mm(1/2") SQ notch |
| | | 10x20mm(3/8"x3/4") Round Notch |
| | | Tiger notch |
| Art.No | Size | Notch Guide |
| 1 | 5.25 | 3.2mm(1/8") SQ notch |
| | | ` ' |
| | | 4.5mm(3/17") SQ notch |
| PTS.IA8 | (11"x4-1/2") | 6mm(1/4") SQ notch |
| PISJA8 | | 12mm(1/2") SQ notch |
| | | 6x12x20mm(1/4"x1/2"x3/4") |
| | | U Notch |



Switchable Handle

- Suitable for BIHUI Switch System pads and blades etc.
- Quick lock & release clamp

Art.No: PTSJHD



Switchable Blade

- #420 Stainless Steel
- Different notches available
- Size: 280x115mm(11"x4-1/2")

Art.No: PTSJ series



- #420 Stainless Steel
- Different notches available
- Size: 480x130mm(19"x5-1/8")

Art.No: PTSJL series

NOTCHED TROWEL



Storage Box with Switch Handle

- Switchable soft handle
- Quick lock and release clamp
- Durable storage and drain box
- ▲ Suitable for BIHUI Switch System pads and blades etc.
- ▲ Pick any blades (up to 6) you like to fill the box
- Switch Handle and Storage Box Included
- More than 10+ notch sizes available for choosing

| Art.No | Siz | ze . |
|--------|-----------|------------|
| PTSJHB | 280x115mm | 11"x4-1/2" |



| Art.No | Size | Notch Guide |
|---------|---------------------------|--|
| PTFACT4 | 280x115mm (11*x4-1/2*) | 1.5x1.5x1.5mm (1/16"x1/16"x1/16") |
| PTFFCA4 | | 1.5x1.5x1.5mm (1/16"x1/16"x1/16") |
| PTFFFA4 | | 1.5x1x1mm (1/16"x1/32"x1/32") |
| PTFFOW4 | | 1.5x3x3mm (1/16"x1/8"x1/8") |
| PTFRCA4 | | 2.5 x 2.5 x 2.5mm (3/32" x 3/32" x 3/32") |
| PTFWHA4 | | 1.5x2x1mm (1/16"y5/64"y1/32") |

Replacement Switchable Blade

- Stainless steel blade
- Durable aluminum rail
- ▲ For use with BIHUI switchable soft handle
- Special notch for flooring job

| Art.No | Size | Notch Guide |
|---------|-------------------------------|--|
| PTQACT4 | 290x110mm (11-3/8"x4-3/8") | 1.5x1.5x1.5mm (1/16"x1/16"x1/16") |
| PTQFCA4 | | 1.5x1.5x1.5mm (1/16"x1/16"x1/16") |
| PTQFFA4 | | 1.5x1x1mm (1/16"x1/32"x1/32") |
| PTQFOW4 | | 1.5x3x3mm (1/16"x1/8"x1/8") |
| PTQRCA4 | | 2.5 x 2.5 x 2.5mm (3/32" x 3/32" x 3/32") |
| PTQWHA4 | | 1.5x2x1mm (1/16"x5/64"x1/32") |



Notched Trowel

- ▲ Contoured handle improves control and comfort
- ▲ Handle fastened to blade with 6 screwed
- 0.6mm quality stainless steel
- Range of notch size to suit any job

| Art.No | Size | Notch Guide |
|--------|---------------------------|---------------------|
| PTSS06 | 280x115mm (11"x4-1/2") | 6mm(1/4") SQ notch |
| PTSS08 | | 8mm(5/16") SQ notch |
| PTSS10 | | 10mm(3/8") SQ notch |
| PTSS12 | | 12mm(1/2") SQ notch |
| PTSSTG | | Tiger notch |



Notched Trowel

- Handle fastened to blade with 6 welded rivets
- 0.6mm quality stainless steel blade
- Range of notch size to suit any job

| Art.No | Size | Notch Guide |
|--------|---------------------------|---------------------|
| PTCD06 | 280x115mm (11"x4-1/2") | 6mm(1/4") SQ notch |
| PTCD08 | | 8mm(5/16") SQ notch |
| PTCD10 | | 10mm(3/8") SQ notch |
| PTCD12 | | 12mm(1/2") SQ notch |
| PTCDTG | | Tiger notch |



- ▲ Heavy duty trowel with 290mm durable rails
- ▲ Metal close handle for perfect balance and extra comfort
- Handle fastened to blade with 12 welded rivets
- 0.8mm quality stainless steel blade
- Range of notch sizes available to suit any job

| Art.No | Size | Notch Guide |
|--------|---------------------------|-----------------------|
| PTSM08 | | 8mm(5/16") SQ notch |
| PTSM10 | 480x120mm (19"x4-3/4") | 10mm(3/8") SQ notch |
| PTSM12 | | 12mm(1/2") SQ notch |
| PTSM15 | | 15mm(19/32") SQ notch |
| PTSM20 | | 20mm(3/4") SQ notch |
| PTSMPL | | Plain |



Notched Trowel

- ▲ Contoured handle for improved comfort and control
- ▲ Handle support held to blade with 13 mounted rivets
- 0.7mm quality stainless steel blade
- Range of notch size to suit any job

| Art.No | Size | Notch Guide |
|--------|-------------------------------|---------------------|
| PTSL06 | 320x120mm (12-1/2"x4-3/4") | 6mm(1/4") SQ notch |
| PTSL08 | | 8mm(5/16") SQ notch |
| PTSL10 | | 10mm(3/8") SQ notch |
| PTSL12 | | 12mm(1/2") SQ notch |
| PTSLTG | | Tiger notch |



Notched Trowel

- ▲ Contoured handle improves control and comfort
- Handle fastened to blade with 8 mounted rivets
- 0.7mm quality stainless steel blade
- Range of notch size to suit any job

| Art.No | Size | Notch Guide |
|--------|------|---------------------|
| PTSB03 | | 3mm(1/8") SQ notch |
| PTSB04 | | 4mm(5/32") SQ notch |
| PTSB06 | | 6mm(1/4") SQ notch |
| PTSB08 | | 8mm(5/16") SQ notch |
| PTSB10 | | 10mm(3/8") SQ notch |
| PTSB12 | | 12mm(1/2") SQ notch |
| PTSB20 | | Round Notch |
| PTSBTG | | Tiger notch |
| PTSBPL | | Plain |





BRICKLAYING TROWEL



Plasters Trowel

- Stainless Steel #420
- Soft grip handle

| Art.No | Size | |
|--------|-------|----|
| BTSHP4 | 100mm | 4" |



Gauging Trowel

- ▲ High strength carbon steel
- Soft grip handle

| Art.No | Size | |
|--------|-------|----|
| BTCHG7 | 180mm | 7" |



Tuck Pointer

- ▲ High strength carbon steel
- Soft grip handle

| Art.No | Size | |
|---------|------|-------|
| BTCHT08 | 8mm | 5/16" |
| BTCHT10 | 10mm | 3/8" |
| BTCHT12 | 12mm | 1/2" |



Margin Trowel

- ▲ High strength carbon steel
- Soft grip handle

| Art.No | Siz | ze |
|--------|-------|----|
| BTCHM5 | 125mm | 5" |



- ▲ High strength carbon steel
- Soft grip handle

| Art.No | Siz | ze |
|--------|-------|----|
| BTCHG6 | 180mm | 7" |
| BTCHG8 | 200mm | 8" |



- ▲ High strength carbon steel
- Soft grip handle

| Art.No | Siz | ze |
|--------|-------|--------|
| BTCHB4 | 120mm | 4-3/4" |
| BTCHB5 | 140mm | 5-1/2" |
| BTCHB6 | 160mm | 6-3/8" |
| BTCHB7 | 180mm | 7" |



Tile Remover Scraper

- Ideal for removing tiles and adhesives
- 1.2mm thick steel blade
- Rubber pro grip handle
- Steel cap for extra strength

| Art.No | Siz | ze |
|--------|-------|----|
| TRSC4 | 100mm | 4" |
| | | |
| | | |
| | | |

Professional Taping Knife

- Stainless steel blade with mirror-polished for easy cleanup
- ▲ Lightweight, ergonomically designed handle for all-day use

| Art.No | Size | |
|--------|-------|--------|
| PTK22 | 220mm | 8-5/8" |
| PTK30 | 300mm | 12" |
| PTK50 | 500mm | 20" |
| PTK60 | 600mm | 24" |
| PTKNQ6 | 600mm | 24" |

Bucket Scoop

- Curved blade design for clean removal of materials
- Designed to fit most mixing and grouting buckets

| Art.No | Size | |
|--------|-------|--------|
| PTK165 | 165mm | 6-1/2" |
| | | |



Putty Scraper

- One piece design with soft cover
- #420 Stainless steel

| Art.No | Siz | ze | Art.No | Siz | ze |
|--------|-------|--------|----------|-------|-----|
| PTS1NH | 38mm | 1-1/2" | PTS6 | 150mm | 6" |
| PTS2 | 50mm | 2" | PTS8 | 200mm | 8" |
| PTS3 | 75mm | 3" | PTS10 | 250mm | 10" |
| PTS4 | 100mm | 4" | PTS10IN1 | 75mm | 3" |
| PTS5 | 125mm | 5" | | | |



Switchable Putty Scraper Kit

- One handle 5 blades
- With strong steel hammer end
- Stainless steel #420
- Blades in 1.5", 4", 5", 6", 5N1

| Art.No | Size | |
|--------|----------|--|
| PTKSK6 | 6pcs kit | |





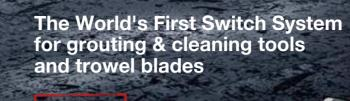
Professional Skimming Scraper Kit

- ▲ Ergonomic PVC handle
- Flexible 0.5mm stainless steel blade
- 250mm,400mm,600mm,800mm,1000mm
- Telescope handle in 1100mm
- Spare connection handle
- ▲ Nylon paint roller in 220mm

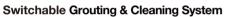
| Art.No | Size |
|--------|-----------|
| PTKJK8 | Universal |











- 12pcs kit for grouting and cleaning
- ▲ 1 x sponge float pad
- 1 x EVA grouting pad
- ▲ 1 x flexible rubber pad
- ▲ 1 x green epoxy pad
- 5 x notched blades
- ▲ 1 x interchangeable handle
- ▲ 1 x interchangeable soft handle
- ▲ 1 x tool box

| Art.No | Size |
|---------|-------|
| PTSCK12 | 12pcs |





Switchable Soft Handle


- Suitable for BIHUI Switch System pads and blades etc.
- Quick lock & release clamp

| Art.No | Size |
|--------|----------|
| PTSGSH | 220x68mm |











Sponge Float Pad

- Use with switchable soft handle
- Hydro sponge with block cut
- Ideal for all types of cleaning and decorating

| Art.No | Size |
|--------|--------------------------------------|
| PTSGSG | 280x140x30mm (11"x5-1/2"x1-3/16") |



Cellulose Float Pad

- Use with switchable soft handle
- ▲ 100% Cellulose
- Ideal for all types of cleaning and decorating

| Art.No | Size |
|--------|--------------------------------------|
| PTSCSP | 280x140x30mm (11"x5-1/2"x1-3/16") |



EVA Grout Float I

- Use with switchable soft handle
- ▲ Ideal for all types of cleaning and decorating

| Art.No | Size |
|--------|-----------------------------------|
| PTSEVA | 280x140x8mm (11"x5-1/2"x5/16") |



Cleaning Pads

- Use with switchable soft handle
- ▲ Excellent for the removal of grout or adhesive from tile surfaces
- ▲ Including 3 pads in super fine, medium and course

| Art.No | Size |
|--------|---------------------------|
| PTSCNP | 250x120mm (10"x4-3/4") |



Grout Float Pad

- Use with switchable soft handle
- Aluminium base with high density EVA
- Rubber pad

| Art.No | Size |
|--------|--------------------------|
| PTSGRF | 240x100mm (9-3/8"x4") |



Epoxy Grout Float Pad

- Use with switchable soft handle
- Green hard rubber

| Art.No | Size |
|--------|---------------------------|
| PTSEPX | 248x116mm (10"x4-1/2") |

126 127